

## SERIES: SJ2-358X-SMT | DESCRIPTION: AUDIO JACK

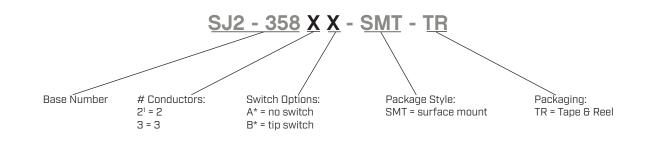
#### **FEATURES**

- right angle
- reflow solder campatible
- surface mount



.....

# PART NUMBER KEY



Notes: 1. 2 conductor option only available with tip switch \*Discontinued models SJ2-3583B-SMT-TR, SJ2-3583A-SMT-TR & SJ2-3582B-SMT-TR

## **SPECIFICATIONS**

.....

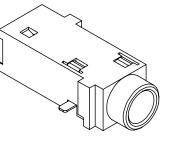
parameter	conditions/description	min	typ	max	units
rated input voltage			12		Vdc
rated input current				1	А
contact resistance <sup>2</sup>	between terminal and mating plug between terminal in a closed circuit			50 30	mΩ mΩ
insulation resistance	at 500 Vdc	100			MΩ
voltage withstand	for 1 minute			500	Vac
insertion/withdrawal force		0.3		3	kg
operating temperature		-25		85	°C
life	at a rate of 24 cycles/minute		5,000		cycles
flammability rating	UL94V-D				
RoHS	Yes				

2. When measured at a current of less than 100 mA/1 kHz

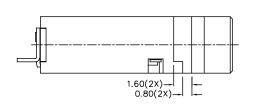
3. All specifications measured at 10-35°C, humidity at 45-85%, under standard atmospheric pressure, unless otherwise noted.

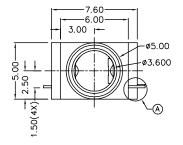
### **MECHANICAL DRAWING**

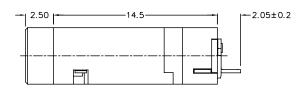
units: mm tolerance: X.X ±0.2 mm X.XX ±0.10 mm X.XXX ±0.050 mm PCB: ±0.05 mm

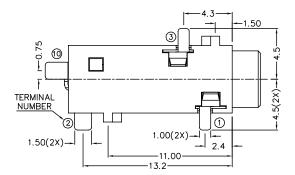


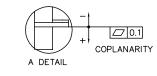
	MATERIAL	PLATING
terminal 1	copper alloy	silver
terminal 2	copper alloy	silver
terminal 3	copper alloy	silver
terminal 10	brass	silver
plastic	PA10T	

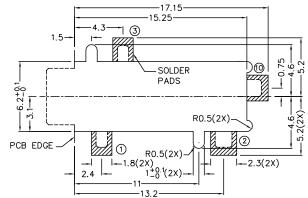






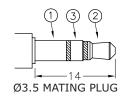






Recommended PCB Layout Top View

.....



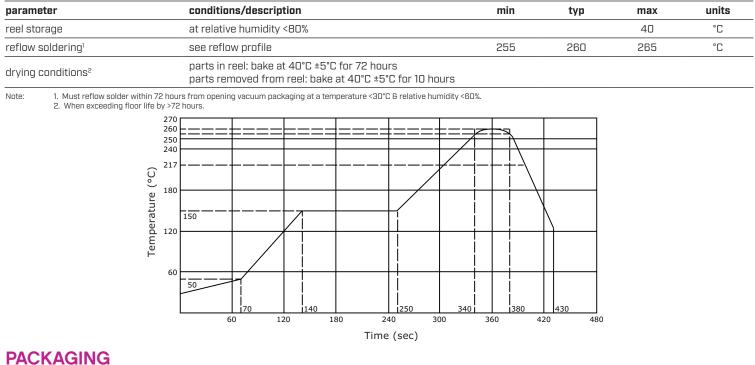
.....

Model No.	SJ2-3582B-SMT	SJ2-3583A-SMT	SJ2-3583B-SMT
Schematic		01 03 02	
PIN			
1	sleeve	sleeve	sleeve
2	tip	tip	tip
3	NP	ring	ring
10	tip switch	NP	tip switch

REEL

### SOLDERABILITY

.....



#### INPUT MATERIAL GATHER MATERIAL DIRECTION DIRECTION 75 ø1.5+0 ø381±5-COVER TAPE -14.2-32±0.7 ·B CARRIER TAPE Ø $\bigcirc$ A: Empty 160 mm min. a [] B: Empty 100 mm min. C C: Cover 400 mm min. 1.7 LABEL <u>6</u>.5 PLASTIC REEL COVER TAPE CARRIER TAPE LABEL

#### **REVISION HISTORY**

rev.	description	date
1.0	initial release	12/07/2016
1.01	added storage and drying conditions	07/21/2017
1.02	brand update	10/10/2019
1.03	discontinued models SJ2-3583B-SMT-TR, SJ2-3583A-SMT-TR & SJ2-3582B- SMT-TR; logo, datasheet style update	08/18/2022

The revision history provided is for informational purposes only and is believed to be accurate.

CUI Devices offers a one (1) year limited warranty. Complete warranty information is listed on our website.



CUI Devices reserves the right to make changes to the product at any time without notice. Information provided by CUI Devices is believed to be accurate and reliable. However, no responsibility is assumed by CUI Devices for its use, nor for any infringements of patents or other rights of third parties which may result from its use.

CUI Devices products are not authorized or warranted for use as critical components in equipment that requires an extremely high level of reliability. A critical component is any component of a life support device or system whose failure to perform can be reasonably expected to cause the failure of the life support device or system, or to affect its safety or effectiveness.